

Home

About

Neighborhood

Floorplans

Features

Retail

Register



Ready for occupancy early 2014

Priority registration. Price starting at \$329,900.



2250 Commercial Drive, Vancouver, BC, V5N 5P9

E-mail: info@lifeonthedrive.ca



C C O N D O S . N E T



Home

About

Neighborhood

Floorplans

Features

Retail

Register



ABOUT

On The Drive - Brilliant Living

On The Drive perfectly demonstrates what can be born of a vision for brilliance. Designed by Ankenman Marchand Architects, On The Drive embraces the new and remembers the old. Where once an old movie theatre stood, On The Drive has risen up, retaining some of the original architecture of the building it once was, paying tribute to the past and ensuring a solid beginning to its future.

Drawing on the origins and aspirations of this eclectic neighbourhood, these 58 spectacular condos are bursting with a rich European feel. Featuring elegant Euro-plank hardwood-effect flooring, over height ceilings (at least 9') and floor-to-ceiling windows in many suites, brightness and openness pervade each room. With every condo offering something slightly different from the last, these spaces create a truly inspiring environment. From studio apartments with open concept floorplans, to 19 two-storey penthouse loft suites offering dual terraces, the condos at On The Drive simply glow with brilliance and individuality.

Many units enjoy terraces that open out onto views across the city or across to the majestic mountains of the North Shore. Most large decks are lined with oversize planters that contain a carefully selected combination of plant and tree species, providing maximum privacy and, most of all, beauty.

Classed as LEED Gold equivalent, and with top-of-the-range appliances and features, On The Drive far surpasses the standards normally found in this desirable part of town, from quality cabinetry to top-range security features, extensive use of glass and designer-inspired finishing touches. Be a part of this unique development that perfectly blends sustainability, innovation and design with a touch of history in its roots. Come and experience life On The Drive.











Home

About

Neighborhood

Floorplans

Features

Retail

Register



NEIGHBOURHOOD



PDF Location Amenities Map

DOWNLOAD

Commercial Drive - one of Vancouver's top end destinations

You have arrived at On The Drive, situated on the corner of Commercial Drive and 7th Ave in Vancouver, B.C. This vibrant and culturally diverse neighbourhood is frequently ranked as the best in the city, perfectly blending the classic heritage buildings with a modern sense of style and sophistication. Spend your afternoon enjoying a sophisticated glass of wine, or an artisan coffee at an authentic Italian coffee bar. Enjoy your art and entertainment filled lifestyle however you choose.

One-off restaurants run by proprietors from around the world offer you plentiful options for indulgent meals out. When you choose to entertain, browse the fresh market produce and discover mouthwatering ingredients from across the globe. Then come home to prepare a delectable gourmet meal in your beautifully equipped kitchen. Live well, and live easy.

Transportation, recreation, parks, services: all the best of urban living, and all of it at your door. Trout Lake Community Centre is just minutes away, along with Rio Theatre and Grand View Lanes Bowling. If you like to cycle, your bike-friendly surroundings make it easy for you to explore Commercial Drive's every treasure. The SkyTrain at Commercial and Broadway is steps away, and plentiful bus services run every few minutes, providing your key to the wider city.

Walkscore badges









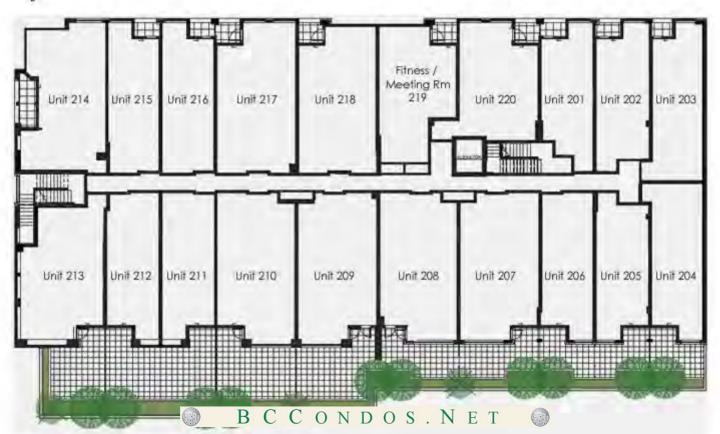






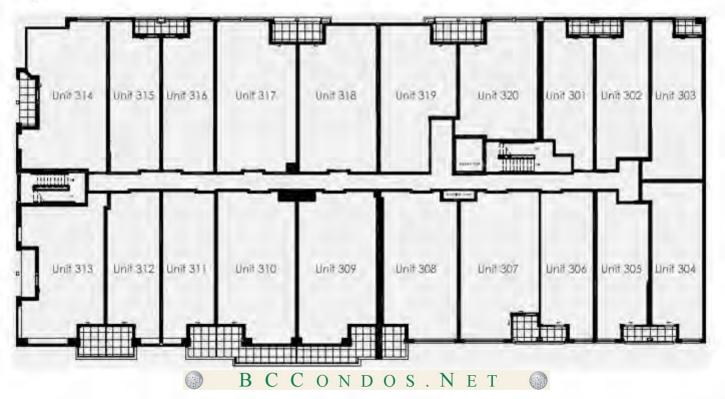
SECOND FLOOR





THIRD FLOOR





PENTHOUSE





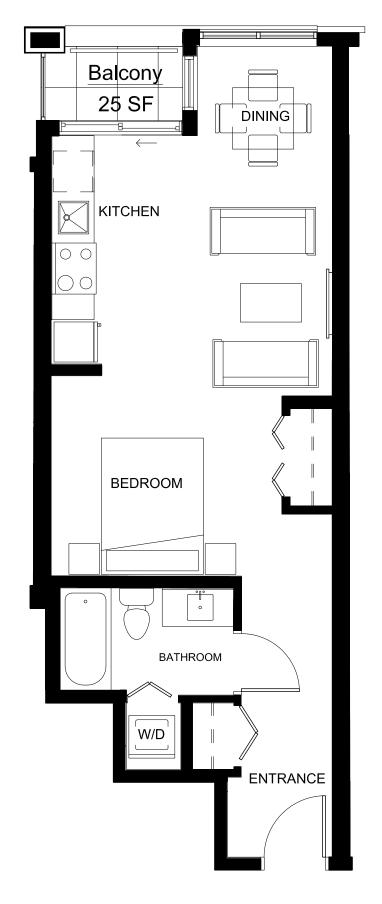


516 sq. ft.25 sq. ft. (Balcony)

- STUDIO
- 1 Bath (3 pcs)
- Balcony

LEVEL 2













543 sq. ft.

24 sq. ft. (Balcony)

- 1 Bedroom
- 1 Bath (3 pcs)
- Balcony

LEVEL 2









641 sq. ft.

20 sq. ft. (Balcony)

- 1 Bedroom
- 1 Bath (3 pcs)
- Insuite Storage
- Balcony

LEVEL 2





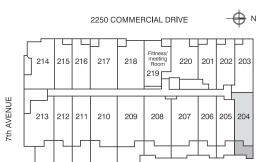


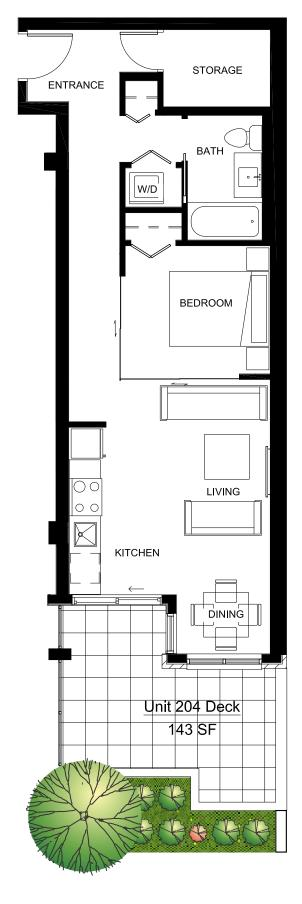


627 sq. ft. 143 sq. ft. (Deck)

- 1 Bedroom
- 1 Bath (3 pcs)
- Insuite Storage
- Deck

LEVEL 2







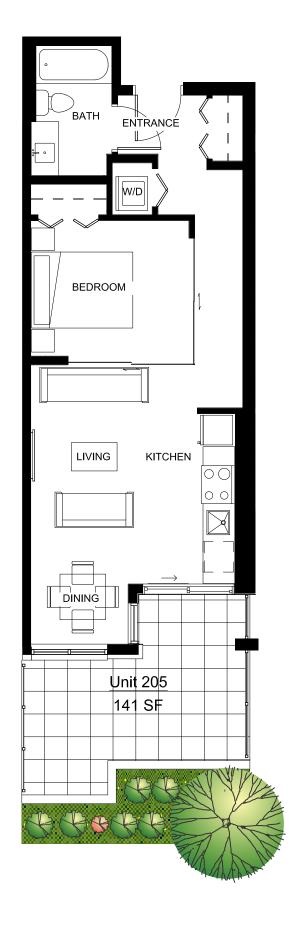


537 sq. ft.141 sq. ft. (Deck)

- 1 Bedroom
- 1 Bath (3 pcs)
- Deck

LEVEL 2





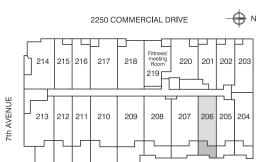


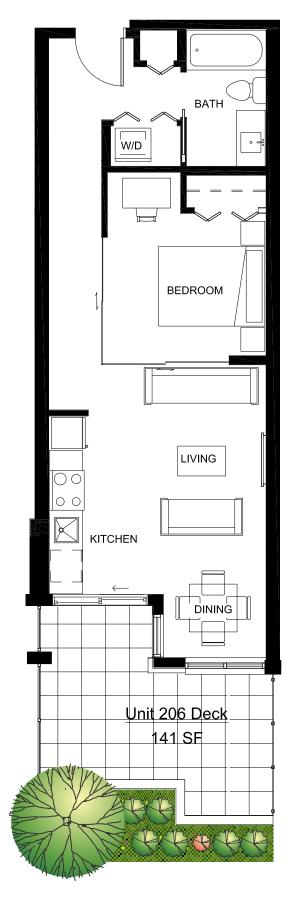


560 sq. ft.141 sq. ft. (Deck)

- 1 Bedroom
- 1 Bath (3 pcs)
- Deck

LEVEL 2











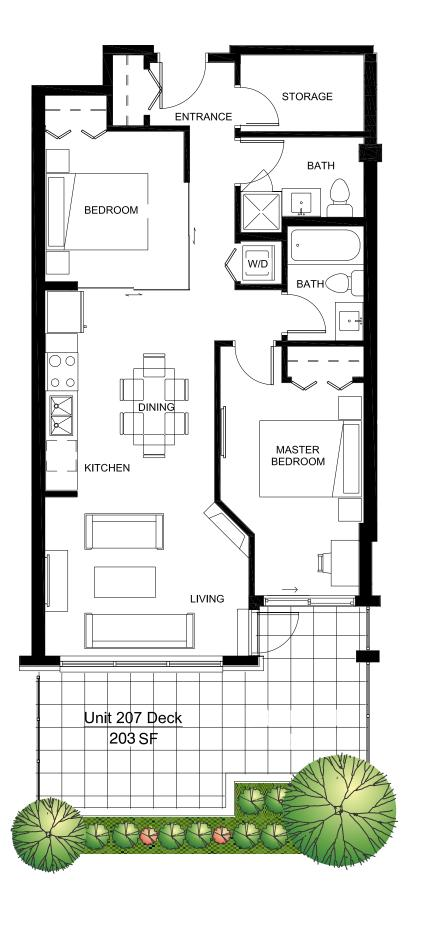


821 sq. ft.203 sq. ft. (Deck)

- 2 Bedrooms
- 2 Baths
- Insuite Storage
- Deck

LEVEL 2









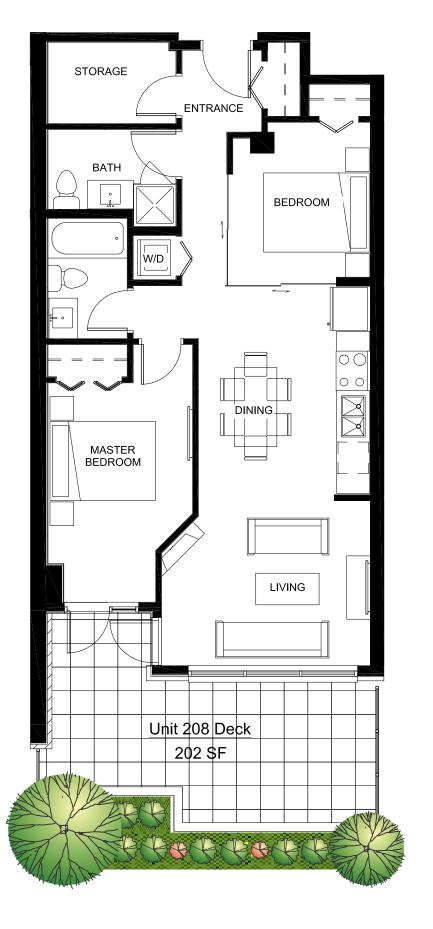


821 sq. ft.202 sq. ft. (Deck)

- 2 Bedrooms
- 2 Baths
- Insuite Storage
- Deck

LEVEL 2











853 sq. ft.307 sq. ft. (Deck)

- 2 Bedrooms
- 2 Baths
- Insuite Storage
- Deck

LEVEL 2







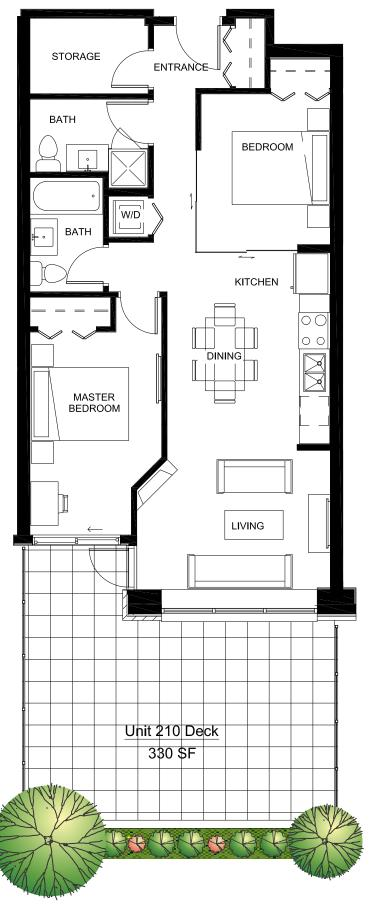


841 sq. ft.330 sq. ft. (Deck)

- 2 Bedrooms
- 2 Baths
- Insuite Storage
- Deck

LEVEL 2









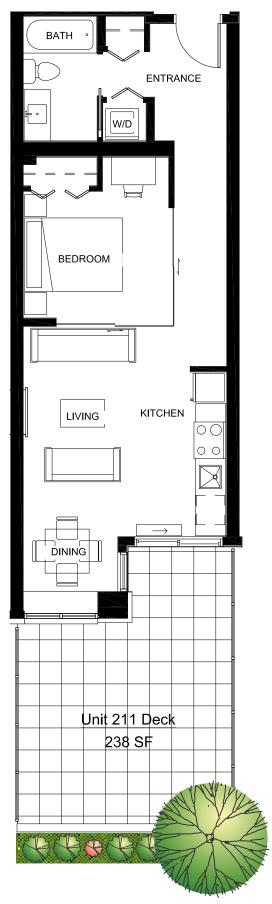


572 sq. ft.238 sq. ft. (Deck)

- 1 Bedroom
- 1 Bath (3 pcs)
- Deck

LEVEL 2







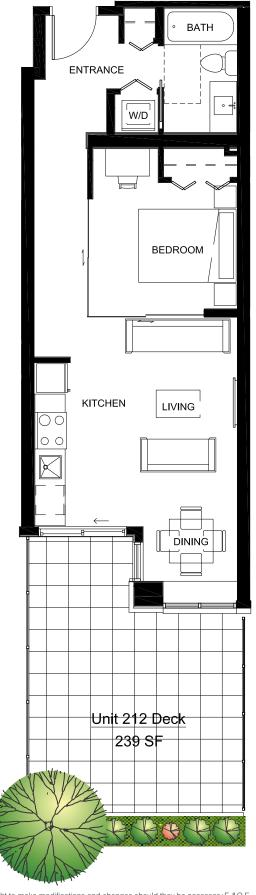


570 sq. ft. 239 sq. ft. (Deck)

- 1 Bedroom
- 1 Bath (3 pcs)
- Deck

LEVEL 2







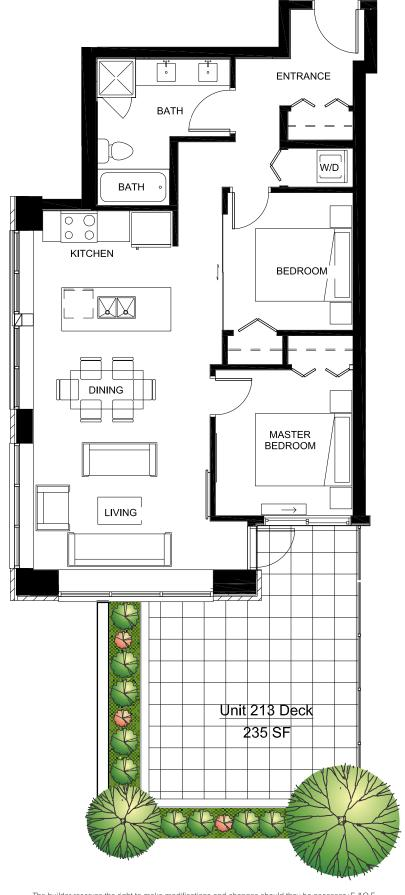


831 sq. ft. 235 sq. ft. (Deck)

- 2 Bedrooms
- 1 Bath (5 pcs)
- Deck

LEVEL 2





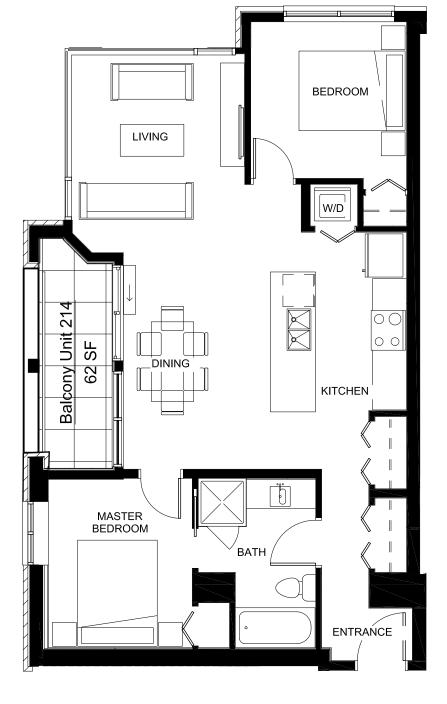




862 sq. ft.

62 sq. ft. (Balcony)

- 2 Bedrooms
- 1 Bath (4 pcs)
- Balcony



LEVEL 2







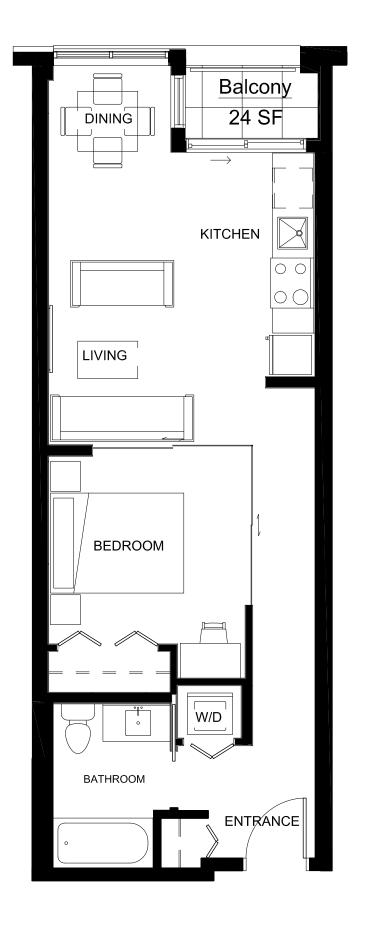
549 sq. ft.

24 sq. ft. (Balcony)

- 1 Bedroom
- 1 Bath (3 pcs)
- Balcony

LEVEL 2













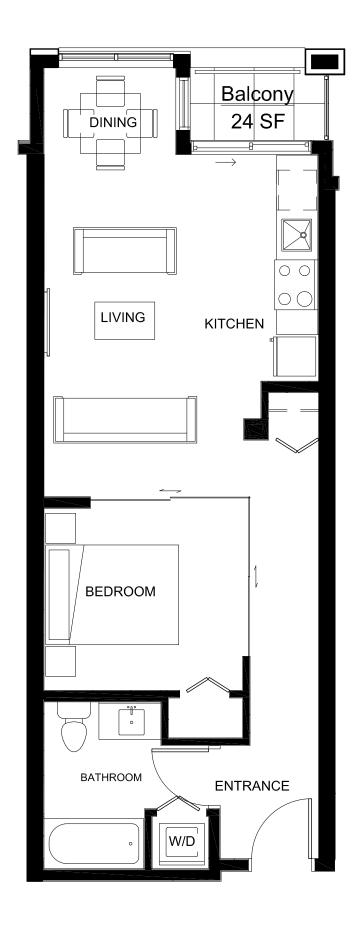
564 SQ. FT.

24 sq. ft. (Balcony)

- 1 Bedroom
- 1 Bath (3 pcs)
- Balcony

LEVEL 2











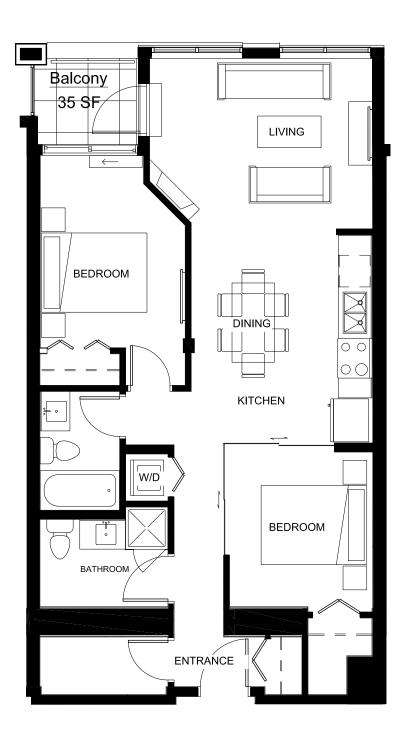
838 sq. ft.

35 sq. ft. (Balcony)

- 2 Bedrooms
- 2 Baths
- Balcony
- Insuite Storage

LEVEL 2









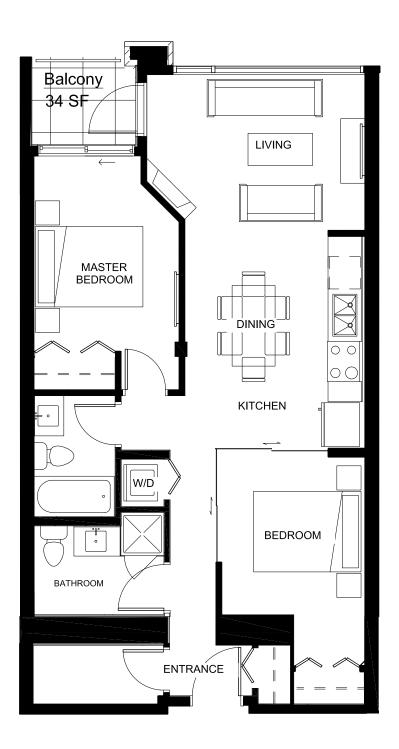
827 sq. ft.

34 sq. ft. (Balcony)

- 2 Bedrooms
- 2 Baths
- Balcony
- Insuite Storage

LEVEL 2









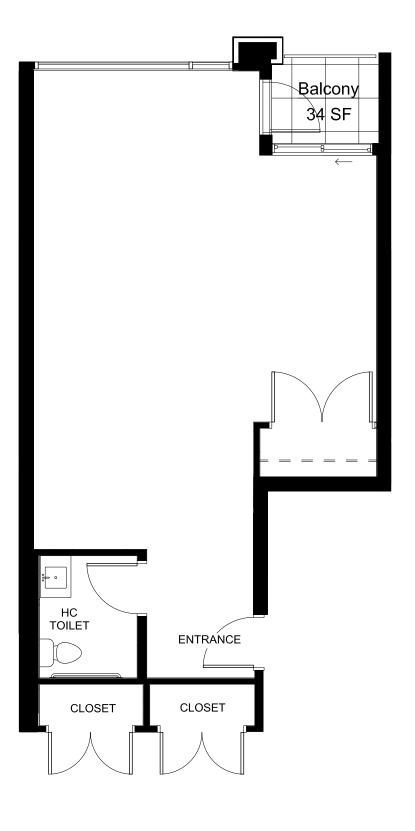
Fitness/Meeting Room

678 sq. ft. 34 sq. ft. (Balcony)

- 1 Tolilet Room
- 1 Exercise Room
- Balcony

LEVEL 2











691 sq. ft.

35 sq. ft. (Balcony)

- 1 Bedroom
- 1 Bath
- Balcony
- Insuite Storage



LEVEL 2







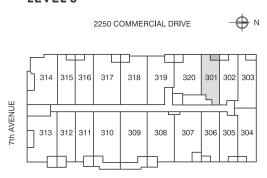


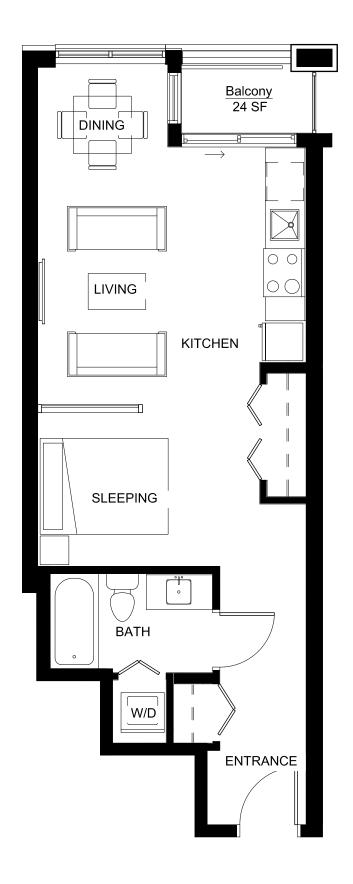
518 sq. ft.

24 sq. ft. (Balcony)

- Studio
- 1 Bath (3 pcs)
- Balcony

LEVEL 3







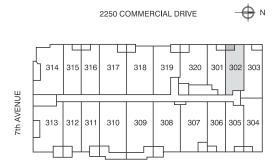


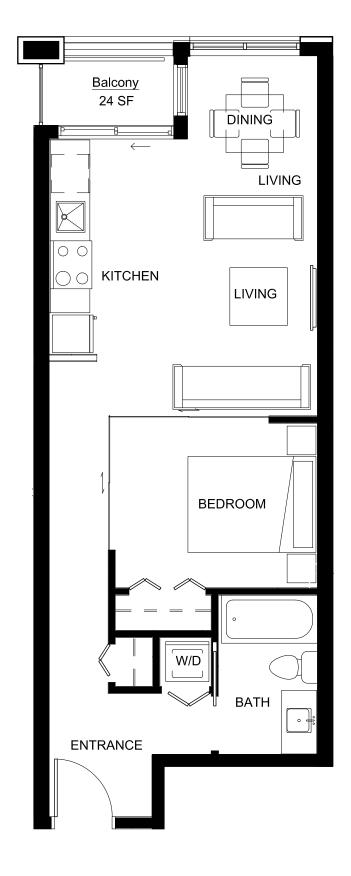
542 sq. ft.

24 sq. ft. (Balcony)

- 1 Bedroom
- 1 Bath (3 pcs)
- Balcony

LEVEL 3











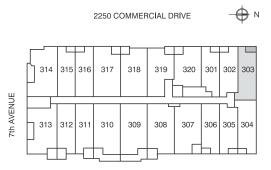


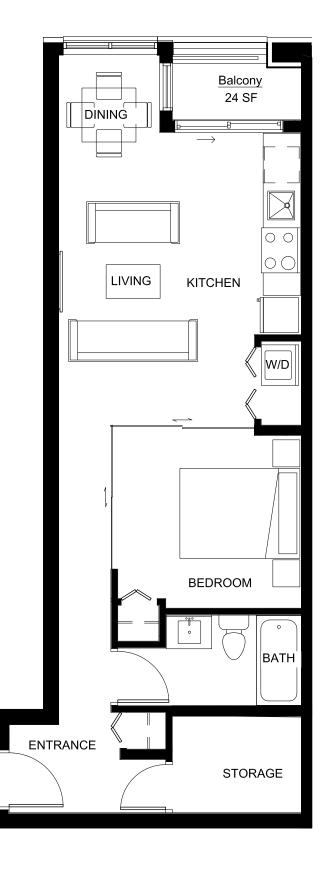
624 sq. ft.

24 sq. ft. (Balcony)

- 1 Bedroom
- 1 Bath (3 pcs)
- Balcony
- Insuite Storage

LEVEL 3









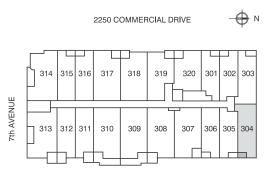




627 sq. ft.28 sq. ft. (Balcony)

- 1 Bedroom
- 1 Bath (3 pcs)
- Balcony
- Insuite Storage

LEVEL 3







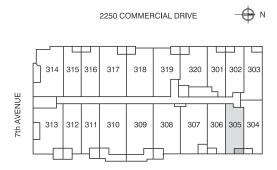


533 sq. ft.

29 sq. ft. (Balcony)

- 1 Bedroom
- 1 Bath (3 pcs)
- Balcony

LEVEL 3











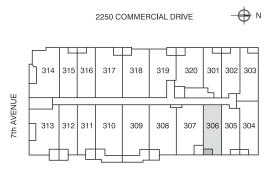


559 sq. ft.

28 sq. ft. (Balcony)

- 1 Bedroom
- 1 Bath (3 pcs)
- Balcony

LEVEL 3



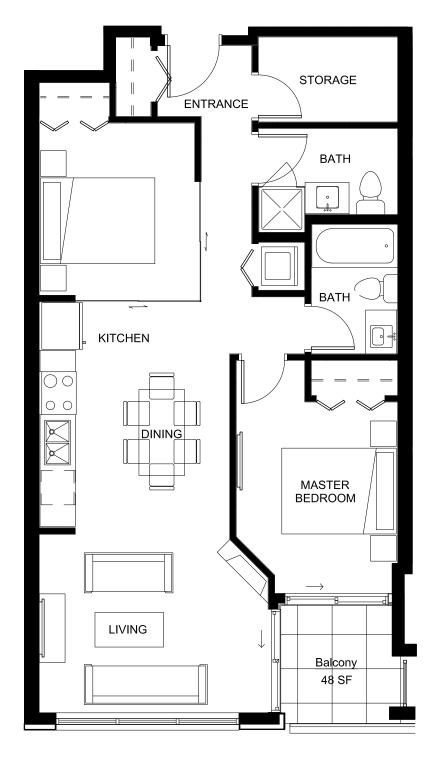






796 sq. ft.48 sq. ft. (Balcony)

- 2 Bedrooms
- 2 Baths (3 pcs)
- Balcony
- Insuite Storage



LEVEL 3

314 315 316 317 318 319 320 301 302 303 313 312 311 310 309 308 307 306 305 304

2250 COMMERCIAL DRIVE





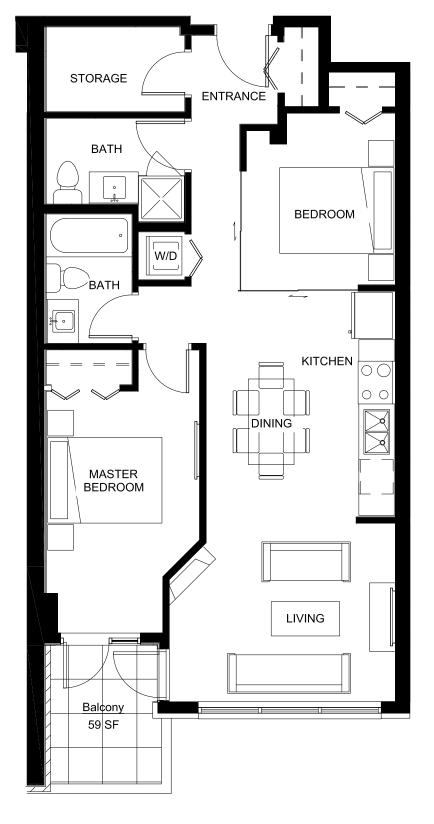
822 sq. ft.

59 sq. ft. (Balcony)

- 2 Bedrooms
- 2 Baths (3 pcs)
- Balcony
- Insuite Storage

LEVEL 3





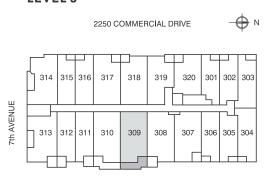


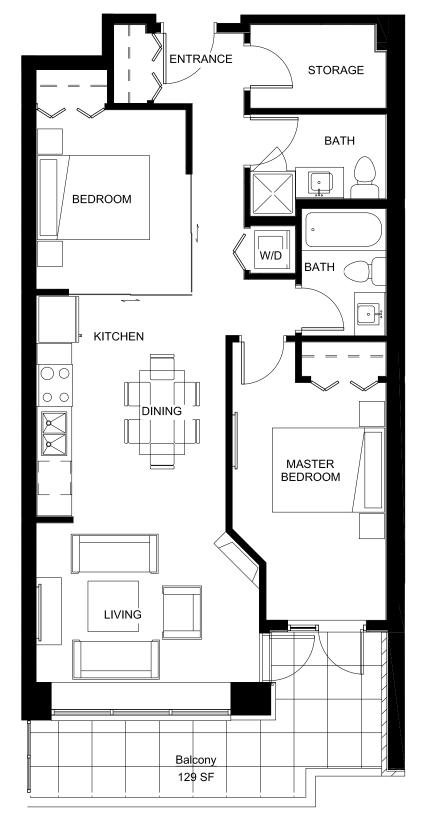


852 sq. ft.129 sq. ft. (Balcony)

- 2 Bedrooms
- 2 Baths (3 pcs)
- Balcony
- Insuite Storage

LEVEL 3





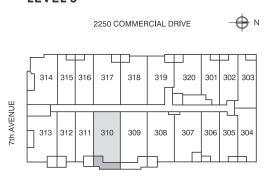


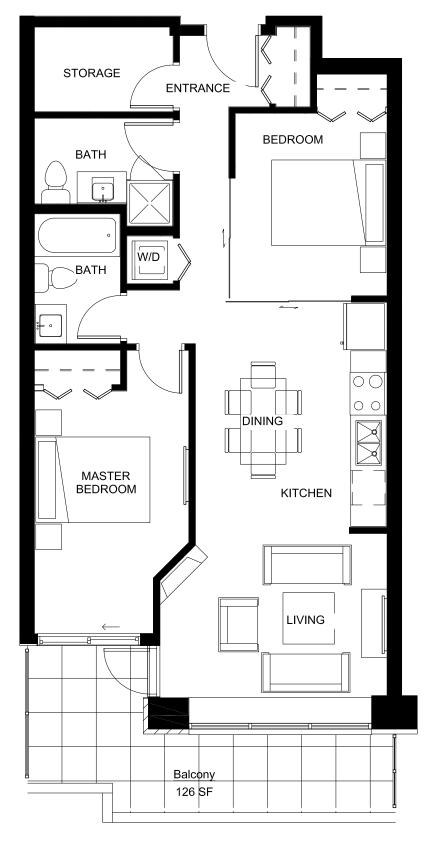


844 sq. ft.126 sq. ft. (Balcony)

- 2 Bedrooms
- 2 Baths (3 pcs)
- Balcony
- Insuite Storage

LEVEL 3







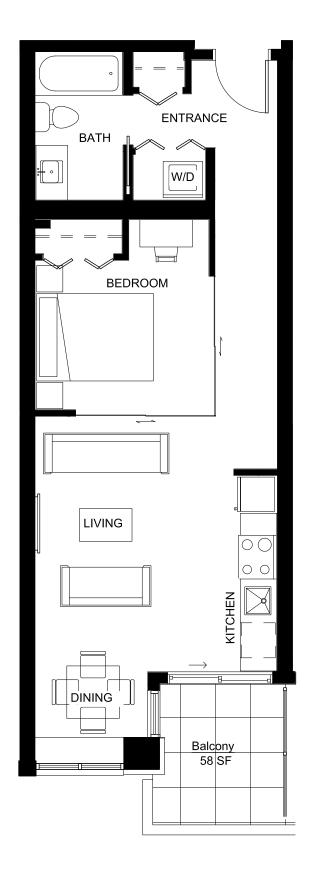


575 sq. ft.58 sq. ft. (Balcony)

- 1 Bedroom
- 1 Bath (3 pcs)
- Balcony

LEVEL 3





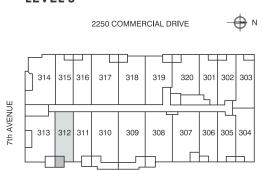


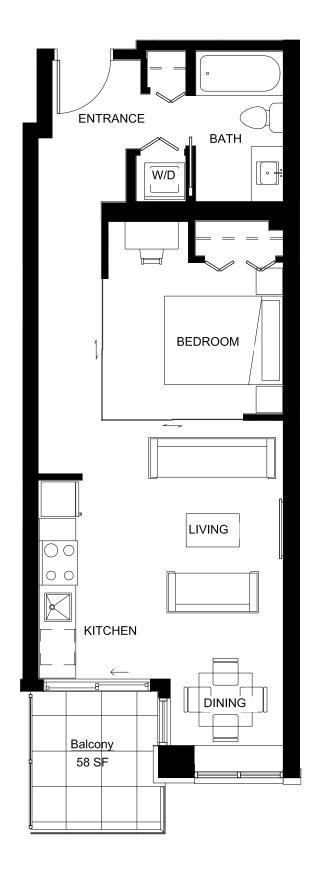


572 sq. ft.58 sq. ft. (Balcony)

- 1 Bedroom
- 1 Bath (3 pcs)
- Balcony

LEVEL 3







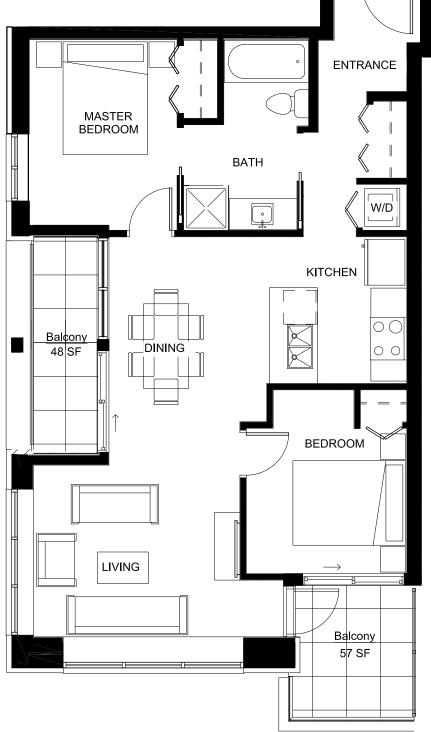






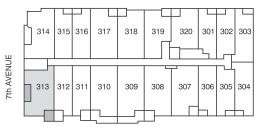
820 sq. ft.105 sq. ft. (Balconies)

- 2 Bedrooms
- 1 Bath (4 pcs)
- 2 Balconies



LEVEL 3

2250 COMMERCIAL DRIVE



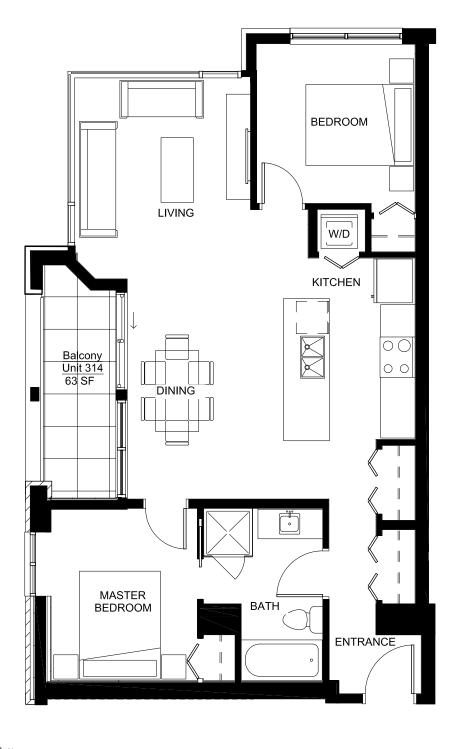




860 sq. ft.

63 sq. ft. (Balcony)

- 2 Bedrooms
- 1 Bath (4 pcs)
- Balcony



LEVEL 3

2250 COMMERCIAL DRIVE

314 315 316 317 318 319 320 301 302 303

313 312 311 310 309 308 307 306 305 304









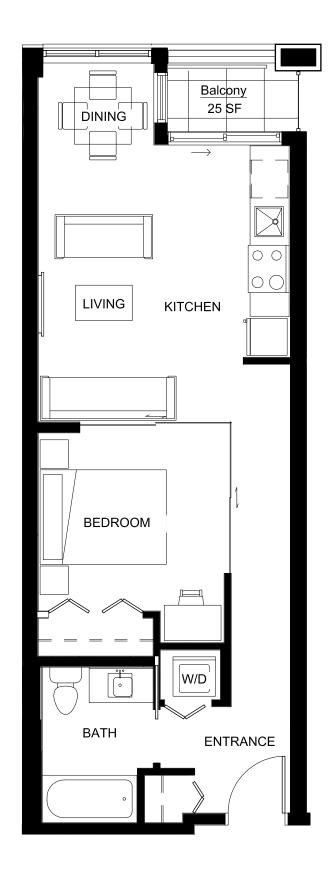
550 sq. ft.

25 sq. ft. (Balcony)

- 1 Bedroom
- 1 Bath (3 pcs)
- Balcony

LEVEL 3







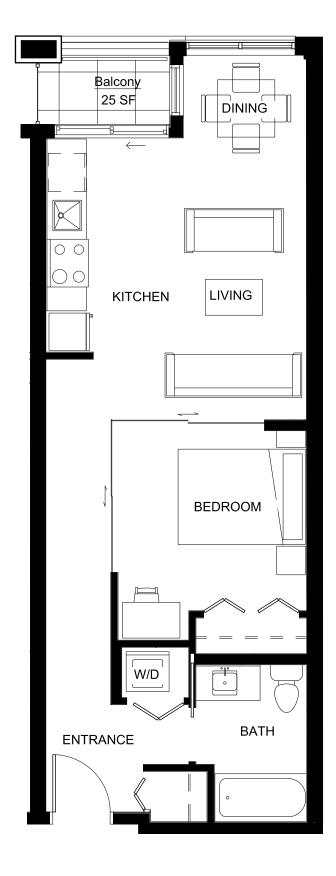


565 sq. ft.25 sq. ft. (Balcony)

- 1 Bedroom
- 1 Bath (3 pcs)
- Balcony

LEVEL 3







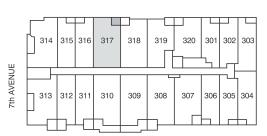


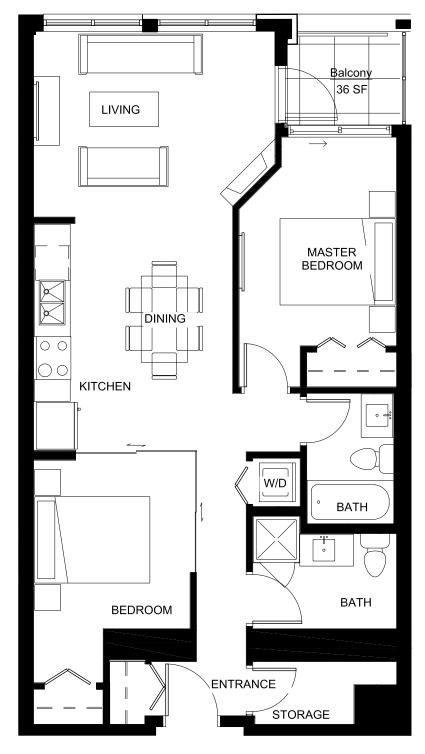
831 sq. ft.36 sq. ft. (Balcony)

- 2 Bedrooms
- 2 Baths (3 pcs)
- Balcony
- Insuite Storage

LEVEL 3











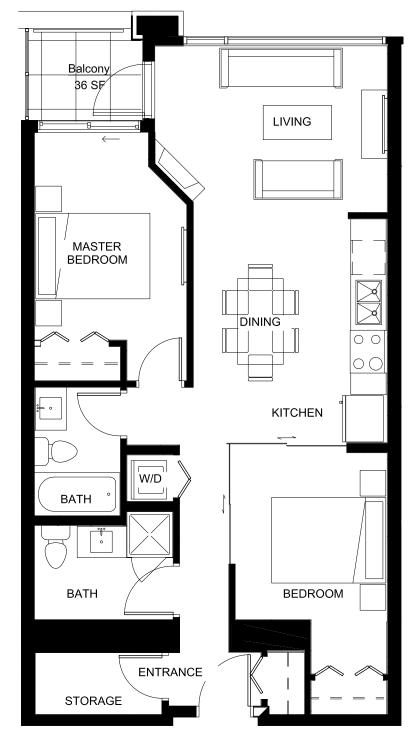


832 sq. ft.36 sq. ft. (Balcony)

- 2 Bedrooms
- 2 Baths (3 pcs)
- Balcony
- Insuite Storage

LEVEL 3











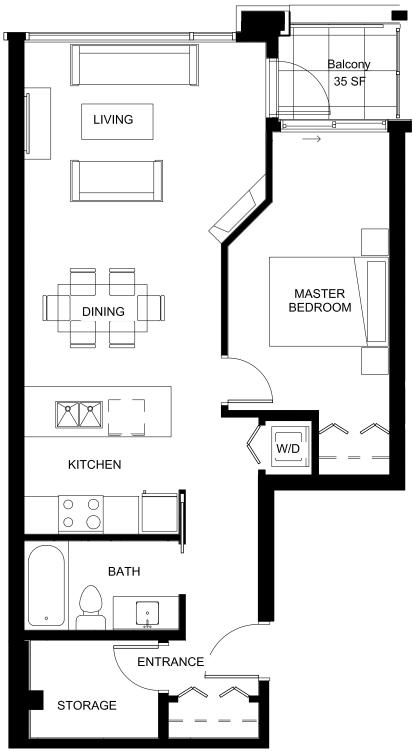
712 sq. ft.35 sq. ft. (Balcony)

- 1 Bedroom
- 1 Bath (3 pcs)
- Balcony
- Insuite Storage

LEVEL 3

2250 COMMERCIAL DRIVE





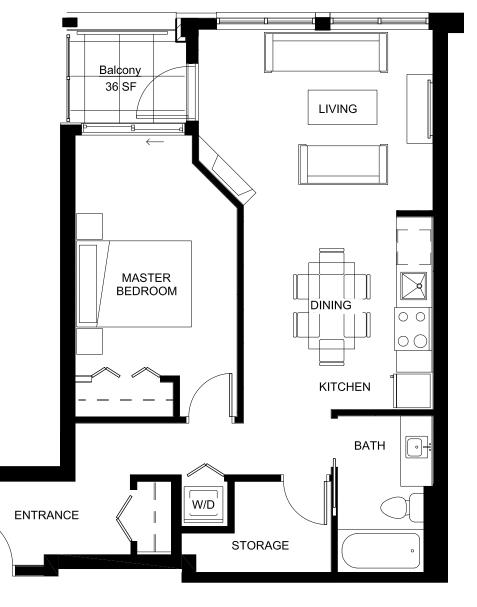




688 sq. ft.

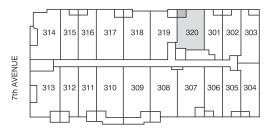
36 sq. ft. (Balcony)

- 1 Bedroom
- 1 Bath (3 pcs)
- Balcony
- Insuite Storage



LEVEL 3

2250 COMMERCIAL DRIVE











E DRIVE

PH401

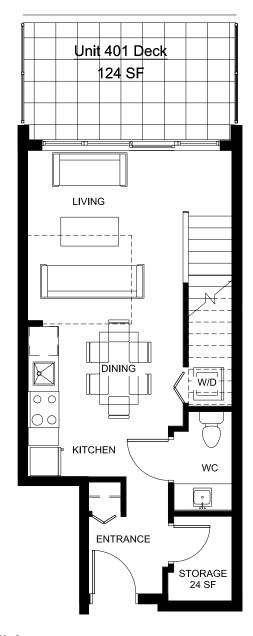
737 sq. ft.

75 sq. ft. (Roof Deck)

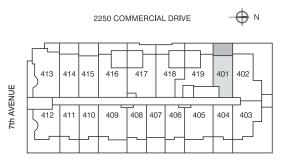
124 sq. ft. (Balcony)

- 1 Bedroom (Loft)
- 1 1/2 Baths
- Insuite Storage
- Decks





LEVEL 4







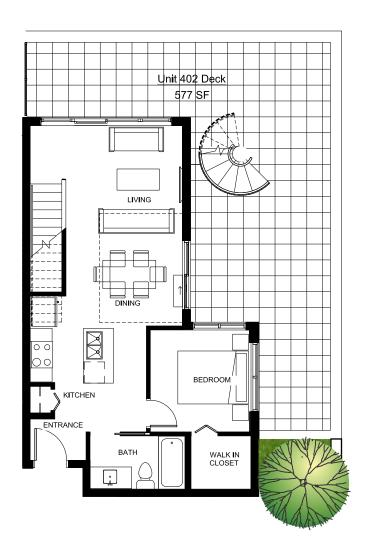


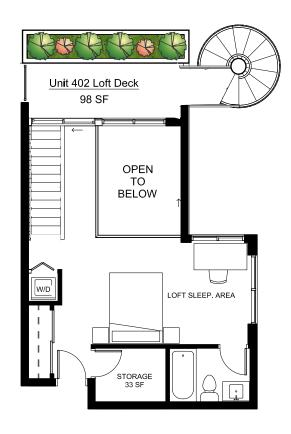
1,032 sq. ft.

98 sq. ft. (Roof Deck)

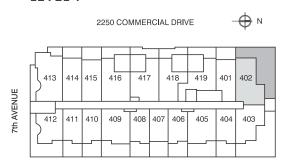
577 sq. ft. (Balcony)

- 2 Bedroom (Loft)
- 2 Baths
- Insuite Storage
- Decks





LEVEL 4







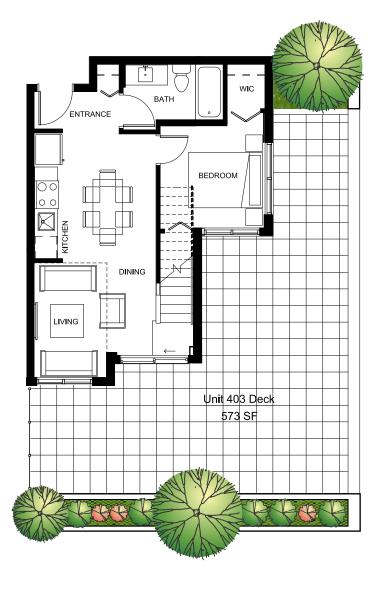


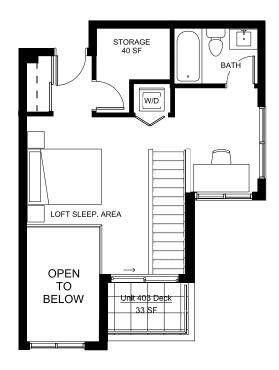
927 sq. ft.

33 sq. ft. (Roof Deck)

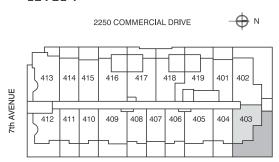
573 sq. ft. (Balcony)

- 2 Bedroom (Loft)
- 2 Baths
- Storage
- Decks





LEVEL 4







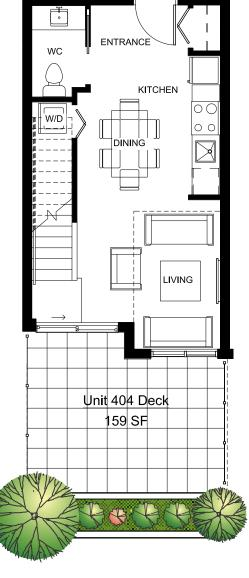


649 SQ. FT.

32 sq. ft. (Roof Deck)

159 sq. ft. (Balcony)

- 1 Bedroom (Loft)
- 1 1/2 Baths
- Decks





LEVEL 4

2250 COMMERCIAL DRIVE N

413 414 415 416 417 418 419 401 402

412 411 410 409 408 407 406 405 404 403





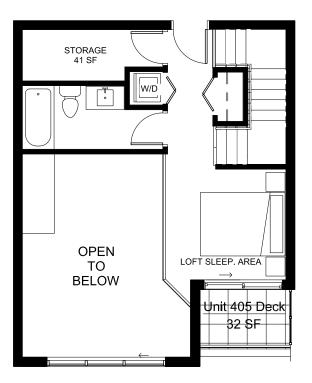
871 sq. ft.

32 sq. ft. (Roof Deck)

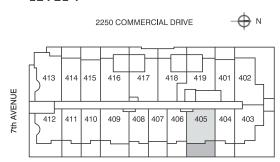
223 sq. ft. (Balcony)

- 2 Bedroom (Loft)
- 2 Baths
- Storage
- Decks





LEVEL 4







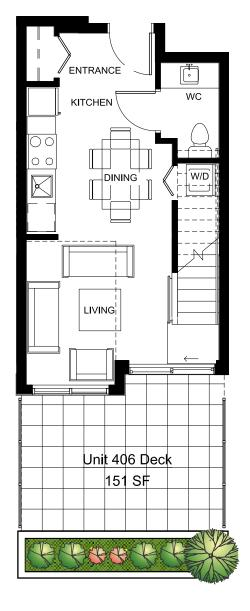


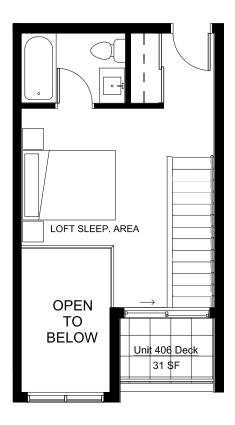
630 sq. ft.

31 sq. ft. (Roof Deck)

151 sq. ft. (Balcony)

- 1 Bedroom (Loft)
- 1 1/2 Baths
- Decks





LEVEL 4



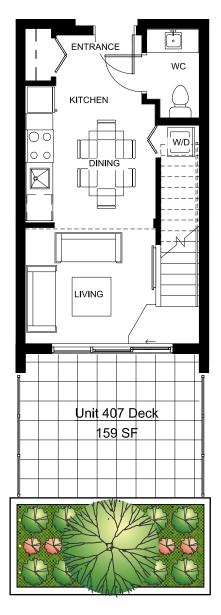




605 sq. ft.

159 sq. ft. (Balcony)

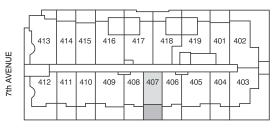
- 1 Bedroom (Loft)
- 1 1/2 Baths
- Balcony





LEVEL 4

<u></u> ₩ 2250 COMMERCIAL DRIVE







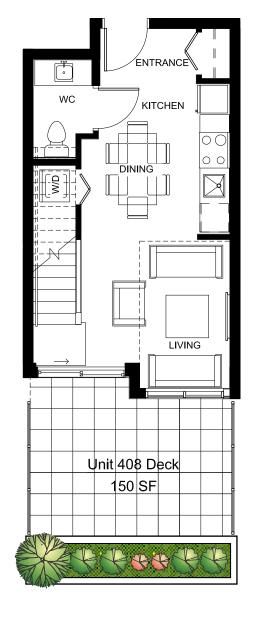


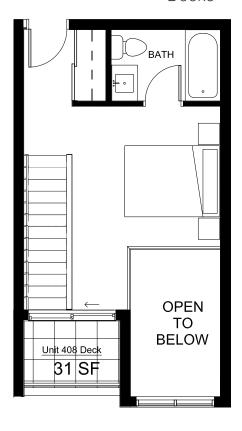
624 sq. ft.

31 sq. ft. (Roof Deck)

150 sq. ft. (Balcony)

- 1 Bedroom (Loft)
- 1 1/2 Baths
- Decks





LEVEL 4







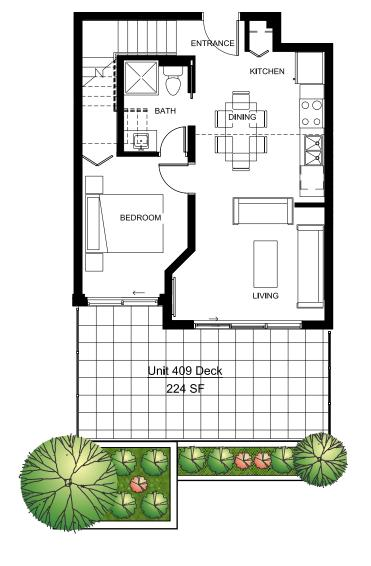


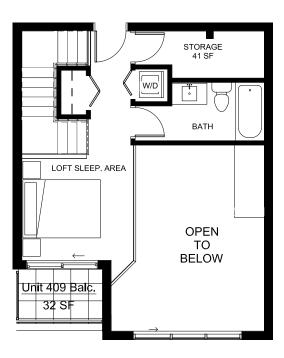
872 sq. ft.

32 sq. ft. (Roof Deck)

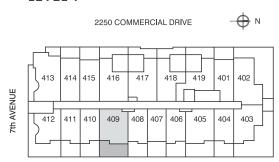
224 sq. ft. (Balcony)

- 2 Bedroom (Loft)
- 2 Baths
- Storage
- Decks





LEVEL 4







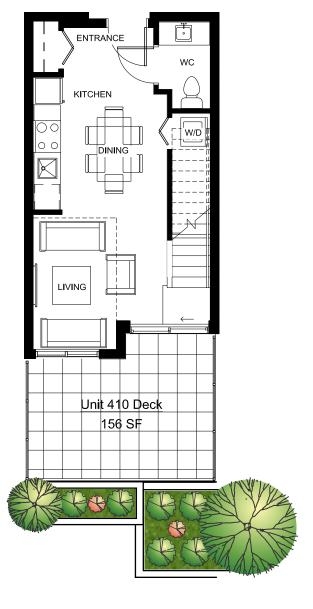


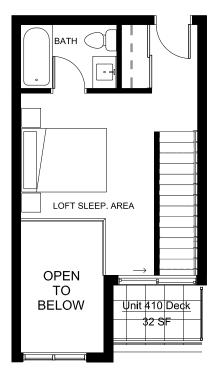
645 sq. ft.

32 sq. ft. (Roof Deck)

156 sq. ft. (Balcony)

- 1 Bedroom (Loft)
- 1 1/2 Baths
- Decks





LEVEL 4







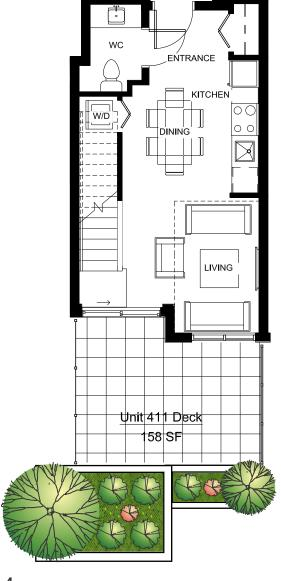


637 sq. ft.

32 sq. ft. (Roof Deck)

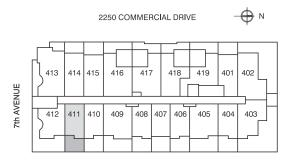
158 sq. ft. (Balcony)

- 1 Bedroom (Loft)
- 1 1/2 Baths
- Decks





LEVEL 4







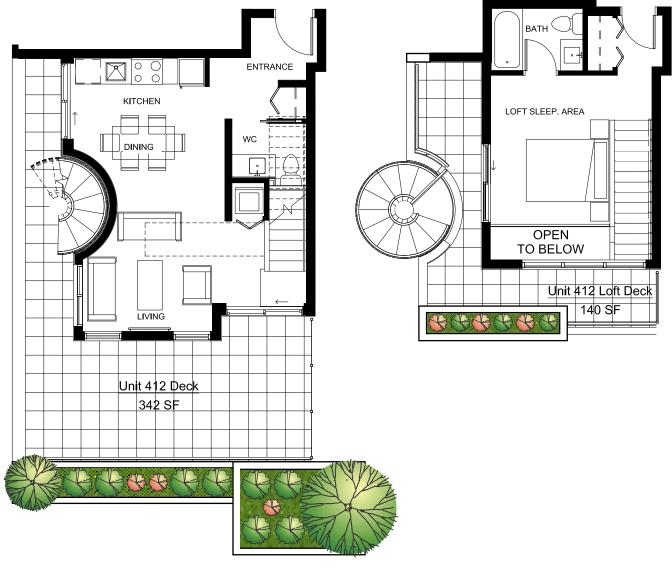


696 sq. ft.


140 sq. ft. (Roof Deck)

342 sq. ft. (Balcony)

- 1 Bedroom (Loft)
- 1 1/2 Baths
- Decks



LEVEL 4









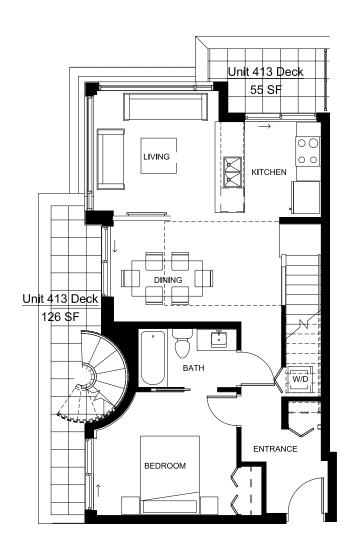
953 sq. ft.

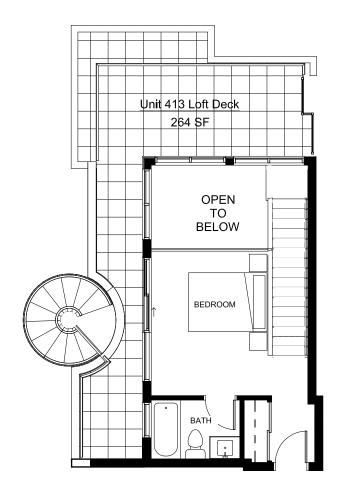
264 sq. ft. (Roof Deck)

55 sq. ft. (Balcony)

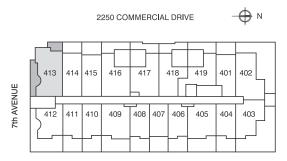
126 sq. ft. (Balcony)

- 2 Bedroom (Loft)
- 2 Baths
- Decks





LEVEL 4







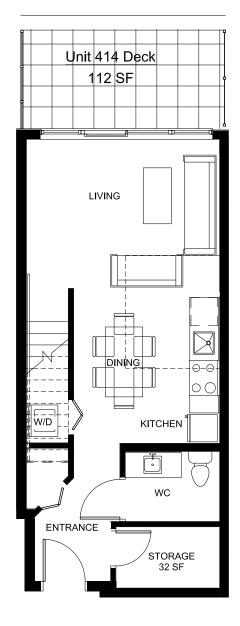


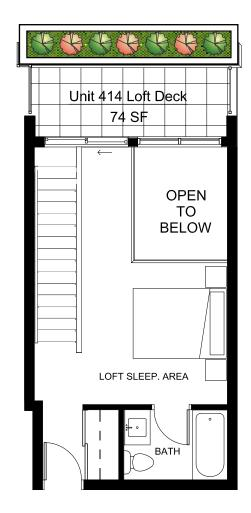
751 sq. ft.

74 sq. ft. (Roof Deck)

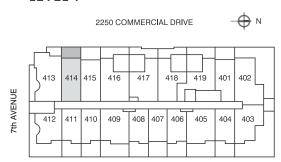
112 sq. ft. (Balcony)

- 1 Bedroom (Loft)
- 1 1/2 Baths
- Insuite Storage
- Decks





LEVEL 4







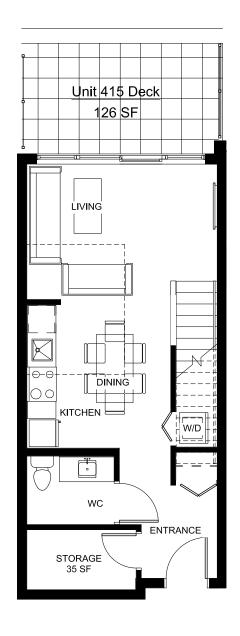


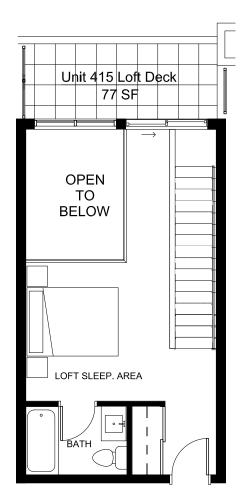
749 sq. ft.

77 sq. ft. (Roof Deck)

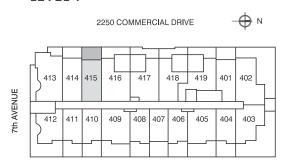
126 sq. ft. (Balcony)

- 1 Bedroom (Loft)
- 1 1/2 Baths
- Insuite Storage
- Decks





LEVEL 4







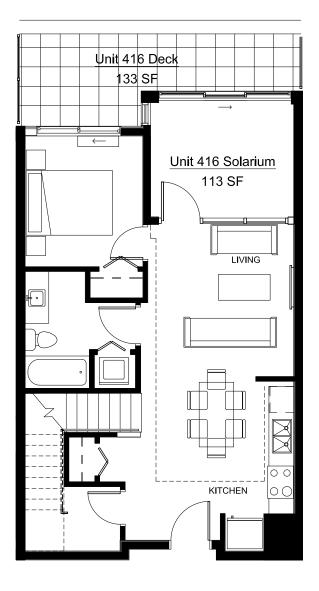


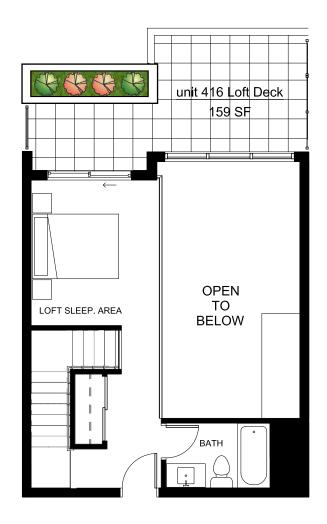
1,038 sq. ft.

159 sq. ft. (Roof Deck)

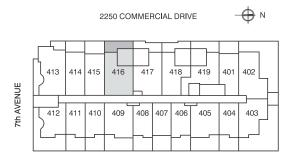
133 sq. ft. (Balcony)

- 2 Bedroom (Loft)
- 2 Baths
- Insuite Storage
- Solarium
- Decks





LEVEL 4







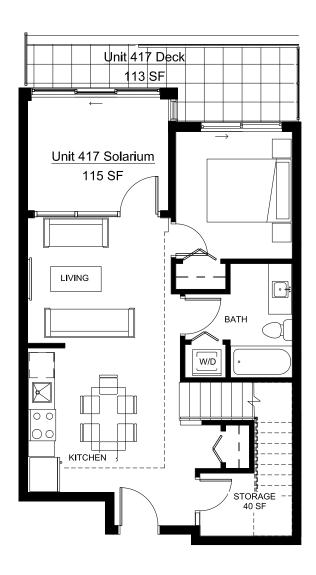


1,033 sq. ft.

157 sq. ft. (Roof Deck)

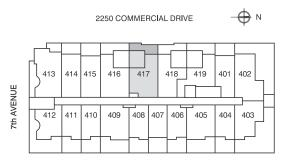
113 sq. ft. (Balcony)

- 2 Bedroom (Loft)
- 2 Baths
- Insuite Storage
- Solarium
- Decks





LEVEL 4







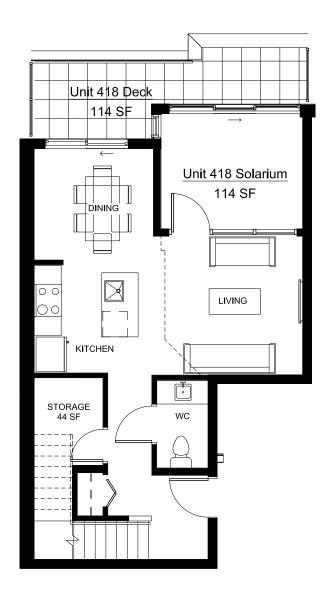


954 sq. ft.

158 sq. ft. (Roof Deck)

114 sq. ft. (Balcony)

- 1 Bedroom (Loft)
- 1 1/2 Baths
- Insuite Storage
- Solarium
- Decks





LEVEL 4







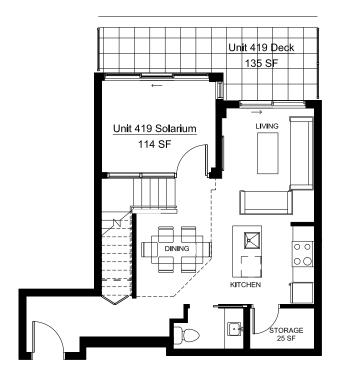


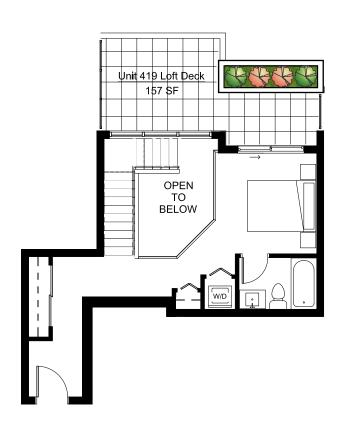
997 sq. ft.

157 sq. ft. (Roof Deck)

135 sq. ft. (Balcony)

- 1 Bedroom (Loft)
- 1 1/2 Baths
- Insuite Storage
- Solarium
- Decks






LEVEL 4











Neighborhood

Floorplans

Features

Retail

Register



FEATURES



PDF Features List

DOWNLOAD

Gourmet Kitchen

- · Soft close cabinets and drawers
- · Shaker frame & panel door cabinets
- · Kitchen Aid slide in gas range
- · Kitchen Aid stainless steel dishwasher
- · Fisher & Paykel & Jenn-Air refrigerator with built-in to the cabinets
- Over the range microwave and hood fan combination
- Quartz countertops
- · Squared double stainless steel sink under mounted with a polished chrome pull down faucet
- In-sink waste disposal system

Extra Details

- Two designer color schemes
- High end Rivierra soft touch glass dividers in the interior bedrooms to give an open concept feel
- · Large windows for natural lighting
- · Gas connection on majority balconies/decks for barbecue hookup
- . Two community cars as part of the car share program with two designated parking stalls in the underground parking facility
- Pre-installed closet organizers
- 2" faux wood blinds
- Generously sized decks and balconies perfect for entertaining
- · Majority of large decks lined with large planters containing mixed plant species to provide privacy and beautify the building
- Landscaping with high efficient irrigation system
- High efficient plumbing fixtures that will reduce water consumption by 30%
- · Electrical charging stations in the parking facility to encourage hybrid vehicles
- · Front loading washer and dryer in each suite

Location, Location

- . Conveniently located in the heart of The Drive
- Breath-taking views of Downtown and the North Shore Mountains
- · 2 minute walk to the Commercial/Broadway Skytrain station
- Within minutes to Downtown Vancouver
- . Transportation, recreation, parks, services: all the best of urban living, and all of it at your door

Secured Confidence

- LEED (Leadership in Energy and Environmental Design) Gold equivalent for sustainability. water efficiency, optimized energy performance, materials, innovation and design
- · Bright and secure underground parking
- Sprinklers/smoke detectors
- · Comprehensive warranties backed by National Home Warranty
- Rain Screen technology design for building exterior
- Enterphone visitor access
- · Designated visitor parking in underground parking facility
- · Pre-wired for in-suite security system
- Ample bike storage

The developer reserves the right to substitute any material, fixture, appliance or finishing with an equivalent material, fixture, appliance or finishing at the developer's sole discretion. In our continuing effort to meet the challenge of product improvement, we reserve the right to modify or change plans, specifications, or prices without notice. Renderings are an artist's conception only and are intended as a general reference. All dimensions and sizes are approximate. Refer to disclosure statement for specific offering details. E. & O.E.













Neighborhood

Floorplans

Features

Register



RETAIL



PDF brochure with retail details

DOWNLOAD

Retail Space for Lease - On The Drive

Commercial Address: 2240-2290 Commercial Drive, Vancouver, BC

Commercial Drive has a longstanding history of diverse and unique businesses, and today features some of the best restaurants and speciality stores in Vancouver, B.C. It attracts a large volume of foot traffic, from inhabitants and visitors alike, and is set to gain yet more customers: the residents of the 58 premium condos at On The Drive.

Located on the east side of Commercial Drive between 6th and 7th Avenue in Vancouver, On The Drive retail space starts from 1,004 sq ft. Combined units are also available, currently up to 3,126 sq ft. The rates shown below offer competitive pricing for this prime location, and several units have already been leased. If you would like your business to become part of On The Drive, please contact us to arrange a viewing.



Area	
Area	lease rate *
2,061 sq ft	\$39.00 per sq ft
411 sq f LEA	SE 2600 per month gross
2,604 so tEA	SE 4.00 per sq ft
1,036 sq ft	\$44.00 per sq ft
1,004 sq ft	\$44.00 per sq ft
1,086 s LTEA	SE 14.00 per sq ft
834 sq ft	\$44.00 per sq ft
1,709 sq ft	\$48.00 per sq ft
	2,061 sq ft 411 sq fLEA 2,604 sq ft 1,036 sq ft 1,086 sq ft 834 sq ft

* LEASE RATES WILL ESCALATE OVER THE LEASE TERM

Taxes & Operating Costs 2012 Estimate

\$11.00 to \$12.00 per sq ft

Population Count 2011

A CONTRACTOR OF THE PROPERTY O		
1 kilometer	20,280	
3 kilometers	158,402	
5 kilometers	393.661	









